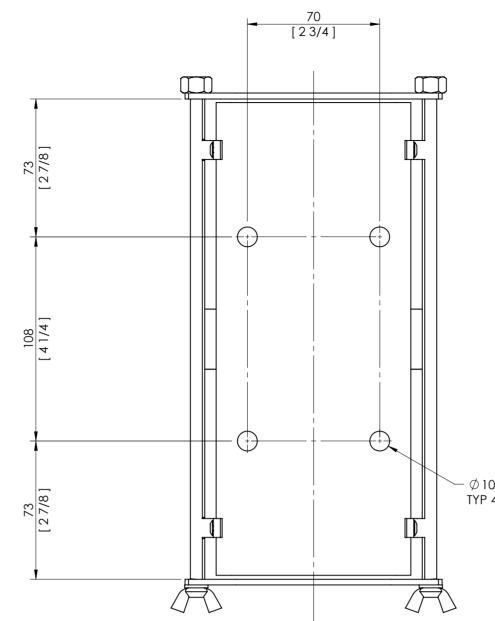


В

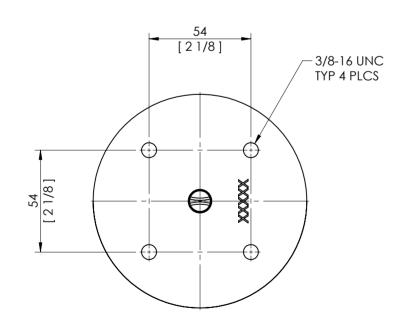
С

А



D

D

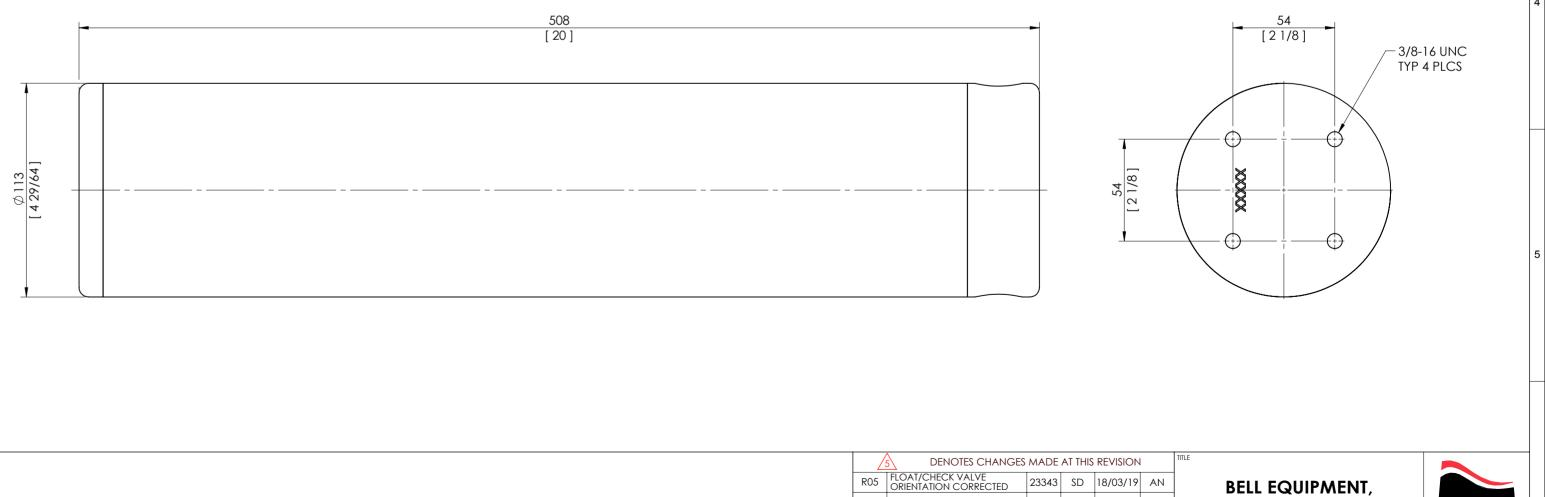


EXTERNAL WATER TRAP ASSEMBLY SHOWING MOUNTING DETAILS

В

С

Α



0.5 THRU	
4 PLCS	

	DENOTES CHANGES MADE AT THIS REVISION									
	R05	FLOAT/CHECK VALVE ORIENTATION CORRECTED	23343	SD	18/03/19	AN	BELL	EQUIPMEN	T.	
	R04	UPDATED PRESSURE VALUES	21848	RC	21/02/18	AN		RAL ASSEM	6	
	R03	REDRAWN IN SOLIDWORKS	8999	мм	27/09/07	RW				
	R00	ISSUED FOR MANUFACTURE	\succ	\triangleright	\ge	\succ	DRAWING NO. REV RO		REV	JFD WESTHILL ENTERPRISE DRIVE, WESTHILL, ABERDEEN,
	REV	DESCRIPTION	ECN	BY	DATE	AUTH.			R05	
	\bigcirc	THIRD ANGLE PROJECTION	JLE DO NOTSCALE				PART NO. B1496A	PRODUCT / PROJEC		AB32 6TQ, UK TEL: +44 (0)1224 740145
	CONFIDE	ENCE AND MUST NOT BE USED FOR ANY PURPO	E COPYRIGHT OF THIS DOCUMENT AND ANY DESIGN RIGHT HEREIN. IT IS SUPPLIED IN ND MUST NOT BE USED FOR ANY PURPOSE OTHER THAN THAT FOR WHICH IT IS SUPPLIED ST NOT BE REPRODUCED WITHOUT PERMISSION IN WRITING FROM THE OWNERS.				SIZE A2	scale (UOS) 1:2	SHEET 2 OF 2	E: enquiries@jfdglobal.com W: jfdglobal.com
E			G							

Н

G